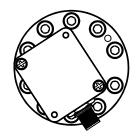
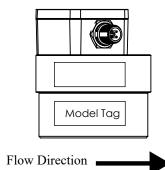
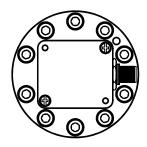
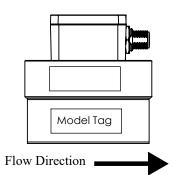
## JV-TC Series Flow Meters (Non-Ex) EDGE Sensor Orientation vs. Flow Direction

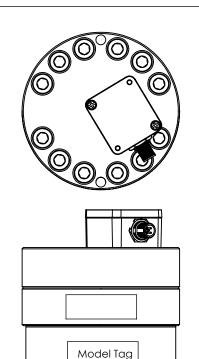
| <b>Sensor Model #</b> EDG2-1x-12S-xx EDG2-2x-12S-xx  | <b>Sensor Model #</b> EDG2-1x-12S-xx EDG2-2x-12S-xx  | Sensor Model #<br>EDG2-1x-13S-xx<br>EDG2-2x-13S-xx |
|--|--|--|
| <b>Meter Model #</b> JVx-10TCx-xS-xx IVx-12TCx-xS-xx | <b>Meter Model #</b> JVx-20TCx-xS-xx IVx-30TCx-xS-xx | <b>Meter Model #</b><br>JVx-60TCx-xS-xx            |

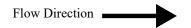












## NOTES:

9/8/2023

DATE

SH

BY

 WARNING: Installing Sensor in Incorrect Orientaiton can Result in Damage to Critical Components.

Initial Release

DESCRIPTION

REVISIONS

| PROCESS FLOW MEASUREMENT   |  |  |  |
|--|--|--|--|
| 2440 W Corporate Preserve Dr #600<br>Oak Creek, WI 53154<br>Phone: 414.574.4300<br>Fax: 414.574.4301 |  |  |  |
| UNITS: INCHES  |  |  |  |
| TOI FRANCES UNI ESS OTHERWISE NOT  |  |  |  |

|          |         | INCHES                                |
|----------|---------|---------------------------------------|
| 9/8/2023 | N/A     | .XXX ± .000<br>.XX ± .003<br>.X ± .01 |
| DATE     | ECN No. | FRAC. ± 1/6<br>ANG. ± 5°              |
|          |         | Surface Rou                           |

APPR. BY

| SS OTHERWISE NOTE |
|-------------------|
| METRIC            |
| .XXX ± .013       |
| .XX ± .07         |
| .X ± .25          |
| - ANG. ± 5°       |
| RD ANGLE          |
| -1. C4i- / 4 C    |

|   | <b>DRAWING NO.:</b> JV-TC Series - EDGE Orientation        |                         |       |               |             |            |
|---|--|-------------------------|-------|---------------|-------------|------------|
|   | PART NO.:  |                         |       |               | REV:        |            |
|   | JV-TC Series - EDGE Orientation                            |                         |       |               | Status:     |            |
|   | PART NO. (Legacy): N/A                                     |                         |       | Released      |             |            |
|   | PART NO. (Sup  | ART NO. (Supplier): N/A |       |               | DRAWN BY:   |            |
|   | MATERIAL: N/   |                         | SH    |               |             |            |
|   | DESCRIPTION:   |                         |       | DATE:         |             |            |
| D | Sensor Orientation: JV-TC Series (Non-Ex) + EDGE<br>Sensor |                         |       |               | 9/8/2023    |            |
|   |  |                         |       |               | MODELED BY: |            |
|   | Cert. Controled: No  |                         |       | S. Honsberger |             |            |
|   | Cert. Type:  |                         |       | DATE:         |             |            |
|   | SCALE: 1:2   | SHEET: 1 OF 1           | SIZE: | Α             |             | 09/01/2023 |

THIS PRINT, INCLUDING THE INFORMATION CONTAINED IN IT IS THE PROPERTY OF AW-LAKE COMPANY, IT IS CONSIDERED PROPPRIETARY IN NATURE AND MAY NOT BE USED OR DISCLOSED OUTSIDE OF AW-LAKE COMPANY, EXCEPT UNDER PRIOR WRITTEN AGREEMENT. ANY MODIFICATIONS MADE TO OR COMMENTS WRITTEN ON THIS DRAWING BY UNAUTHORIZED PERSONNEL WILL VOID THIS DRAWING. ALL DIMENSIONS SHOWN ARE SUBJECT TO CHANGE WITHOUT NOTICE.