RT-30SD – FLOW TRANSMITTER WITH LOCAL DISPLAY

Ideal for any industry or flow measurement application where a local rate and total display is required and in locations where equipment is exposed to the elements.



BENEFITS

Options for Remote Indication

TheRT-30hasoptionsforremoteflowmonitoring:

- Frequency pulse output (standard)
- 4-20mA, user scalable (standard)
- HARTcommunicationprotocol(optional)

Easy Field Programming

Flowrateortotal can be easily programmed to display inchoice of engineering units. To program the units imply use the magnet that is attached. No opening of the enclosure is required.

Remote Mounting Available

TheRT-30canbemountedremotelywhenused inconjunctionwithanyAWfrequencyoutput sensor.

Up and Running in Minutes

A quick setup procedure allows you to have the flow monitor working with just a few simple programming steps.

Flexible Mounting

The RT-30 unit can be rotated 360° for optimal viewing from any angle. Options available to fit any AW Gear Meter or Turbine Meter.

Weather-Proof Enclosure

NEMA4X enclosure provides environmental protection from moisture and debris.

FEATURES

- Available in single and dual access models
- Can be mounted directly on flow meter or in remote location
- HART® communication protocol option for remote monitoring and programming

TECHNICAL SPECIFICATIONS

Power Requirement 9-24VDC/200mA(customersupplied)

Analog Output 4-20mA

- PWM converter
- 3- or 2-wire plus separate supply
- Max load impedance 500 ohm

Frequency Output

Three Opto-Isolated Open-Collector Outputs:

- Programmable for frequency or limit outputs
- 5-30 VDC rating
- 40 mA max (min.load impedance required 600 Ohm @ 30 VDC)

Built in 30-Point Linearizer

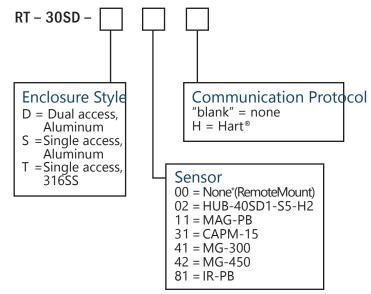
Sensor/Monitor Frequency Range 0-4,500 Hz

Temperature Rating -20 to 85°C (-4 to 185°F)

Connection 3/4"femaleNPTconduitprovisions

One Opto-Isolated Input 9-24 VDC remote reset

PART NUMBER GUIDE



* Requires external sensor

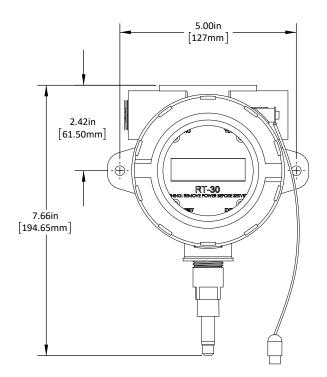


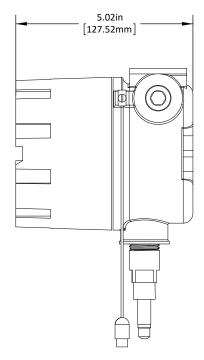
2440W.CorporatePreserveDr.#600,OakCreek,WI53154|www.aw-lake.com

RT-30SD – FLOW TRANSMITTER WITH LOCAL DISPLAY

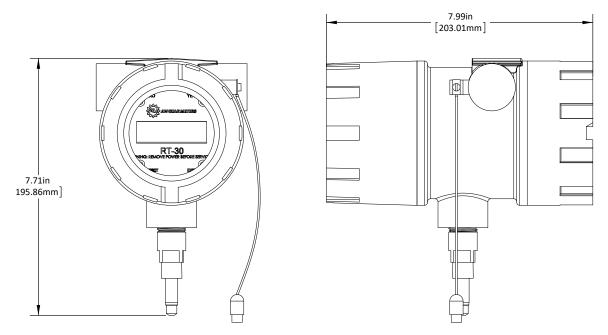
Ideal for any industry or flow measurement application where a local rate and total display is required and in locations where equipment is exposed to the elements.

SINGLE ACCESS ENCLOSURE (SHOWN HERE WITH MAG-PB SENSOR)





DUAL ACCESS ENCLOSURE (SHOWN HERE WITH MAG-PB SENSOR)



Products may be subject to change without notice - Contact factory for the most up-to-date product information.



2440W.CorporatePreserveDr.#600,OakCreek,WI53154 www.aw-lake.com